

Fund update for the quarter ended 31 December 2023

This fund update was first made publicly available on 8 April 2024

This is a replacement fund update dated 8 April 2024, which replaces the previous fund update dated 12 February 2024. The market index return data in the "How has the fund performed?" section, including the annual return graph, has been updated to show correct market index returns over the relevant periods.

What is the purpose of this update

This document tells you how the SMT Australasian Shares Fund has performed and what fees were charged. The document will help you compare the fund with other funds. Smartshares Limited prepared this update in accordance with the Financial Markets Conduct Act 2013. This information is not audited and may be updated.

Description of this fund

Invests in a portfolio of Australian and New Zealand equities with the aim of providing a gross return (before tax, fees and other expenses) that is consistent with the market index.

| Total value of the fund | \$7,621,218 | |
|---------------------------------|---------------|--|
| Number of investors in the fund | 233 | |
| Date the fund started | 1 August 2000 | |

What are the risks of investing?

Risk indicator for the SMT Australasian Shares Fund



The risk indicator is rated from 1 (low) to 7 (high). The rating reflects how much the value of the fund's assets goes up and down. A higher risk generally means higher potential returns over time, but more ups and downs along the way.

To help you clarify your own attitude to risk, you can seek financial advice or work out your risk profile at sorted.org.nz/tools/investor-profiler. Note that even the lowest category does not mean a risk-free investment, and there are other risks that are not captured by this rating.

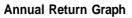
This risk indicator is not a guarantee of a fund's future performance. The risk indicator is based on the returns data for 5 years to 31 December 2023. While risk indicators are usually relatively stable, they do shift from time to time. The risk indicator will continue to be updated in future fund updates.

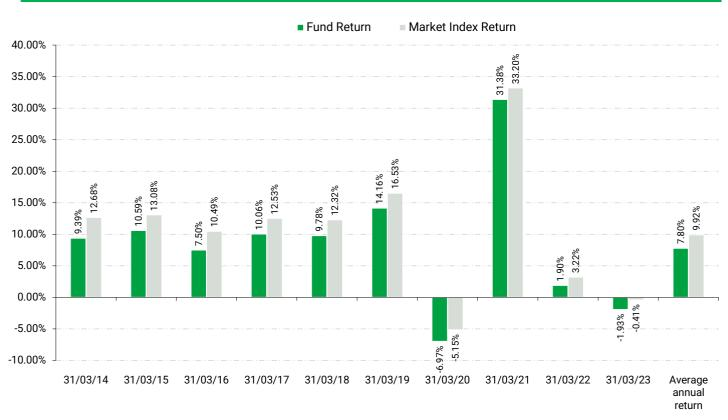
See the Product Disclosure Statement for SuperLife Superannuation Master Trust for more information about the risks associated with investing in this fund.

How has the fund performed?

| | Average over past 5 years | Past year |
|--|---------------------------|-----------|
| Annual return (after deductions for charges and tax) | 6.57% | 5.00% |
| Annual return (after deductions for charges but before tax) | 7.55% | 6.01% |
| Market index annual return (reflects no deductions for charges and tax) | 8.29% | 6.76% |

The market index return is based on the annual return of the S&P/NZX 50 Index (70%) and S&P/ASX 200 Fossil Fuel Screened (AUD) Index (50% hedged to the New Zealand dollar) (30%). Additional information about the market index is available in the 'Other Material Information' document on the offer register at <u>disclose-</u> register.companiesoffice.govt.nz.





This shows the return after fund charges and tax for each of the last 10 years ending 31 March. The last bar shows the average annual return for the last 10 years, up to 31 December 2023.

Important: This does not tell you how the fund will perform in the future

Returns in this update are after tax at the highest prescribed investor rate (PIR) of tax for an individual New Zealand resident. Your tax may be lower.

What fees are investors charged?

Investors in the SMT Australasian Shares Fund are charged fund charges. In the year to 31 March 2023 these were:

| | % per annum of fund's net asset value |
|---|---------------------------------------|
| Total fund charges | 0.55% ¹ |
| Which are made up of: | |
| Total management and administration charge | 0.55% ¹ |
| Including: | |
| Manager's basic fee | 0.35% |
| Other management and administration charges | 0.20% |
| | Description of how charge is |
| Other charges | calculated |
| Administration fee | See below |

Investors may also be charged individual action fees for specific actions or decisions (for example, for withdrawing from or switching funds). See the Product Disclosure Statement for the SuperLife Superannuation Master Trust for more information about those fees.

The fees set out are not inclusive of GST.

An administration fee may apply. If you are an ordinary member, you will pay an administration fee of up to 0.50% of the daily average balance of your account. If you are a specified member, the administration fee you pay (if anything) will depend on what has been agreed with your employer – please consult your employer for more information.

Small differences in fees and charges can have a big impact on your investment over the long term.

Example of how this applies to an investor

Zachary had \$10,000 in the fund at the start of the year and did not make any further contributions. At the end of the year, Zachary received a return after fund charges were deducted but before tax of \$601 (that is 6.01% of Zachary's initial \$10,000). Zachary paid other charges of \$50. This gives Zachary a total return after tax of \$450 for the year.

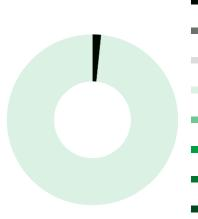
The amount of other charges you pay depends on whether you are an ordinary member or a specified member. Zachary is an ordinary member and therefore pays an administration fee of 0.50% of the daily average balance of his account. If Zachary were a specified member, the administration fee he pays (if any) depends on what we have agreed with his employer.

The administration fee that Zachary paid for the year is \$50.00. This assumes that the daily average balance of the account is \$10,000. The administration fee could be more or less if the account balance has increased or decreased throughout the year.

What does the fund invest in?

Actual Investment Mix

This shows the type of assets that the fund invests in.



- Cash and cash equivalents 1.63%
- New Zealand fixed interest 0.00%
- International fixed interest - 0.00%
- Australasian equities -98.37%
- International equities -0.00%
- Listed property 0.00%
- Unlisted property -0.00%
 Commodities - 0.00%
- Commodities 0.007

■ Other - 0.00%

Target Investment Mix

This shows the mix of assets that the fund generally intends to invest in.

| Asset Category | Target Asset Mix |
|------------------------------|------------------|
| Cash and cash equivalents | - |
| New Zealand fixed interest | |
| International fixed interest | - |
| Australasian equities | 100.00% |
| International equities | - |
| Listed property | |
| Unlisted Property | - |
| Commodities | |
| Other | <u> </u> |

Top 10 Investments

| Name | % of fund's net asset value | Туре | Country | Credit rating (if applicable) |
|-------------------------------------|--------------------------------|-----------------------|-------------|----------------------------------|
| FISHER & PAYKEL HEALTHCARE CORP LTD | 8.07% | Australasian equities | New Zealand | |
| AUCKLAND INTERNATIONAL AIRPORT LTD | 6.78% | Australasian equities | New Zealand | |
| SPARK NEW ZEALAND LTD | 5.56% | Australasian equities | New Zealand | |
| INFRATIL LTD | 4.90% | Australasian equities | New Zealand | |
| MERIDIAN ENERGY LTD | 4.04% | Australasian equities | New Zealand | |
| CONTACT ENERGY LTD | 3.70% | Australasian equities | New Zealand | |
| MAINFREIGHT LTD | 3.48% | Australasian equities | New Zealand | |
| BHP GROUP LTD | 3.43% | Australasian equities | Australia | |
| EBOS GROUP LTD | 3.28% | Australasian equities | New Zealand | |
| MERCURY NZ LTD | 2.59% | Australasian equities | New Zealand | |

The top 10 investments make up 45.83% of the fund's net asset value.

Currency Hedging

As at 29 December 2023 the fund's exposure to assets denominated in foreign currencies was 29.31%, of which 50.00% was hedged. This means the fund's unhedged foreign currency exposure was 14.66% of the net asset value of the fund. See the current SIPO on the offer register at <u>disclose-register.companiesoffice.govt.nz</u> for more information on the fund's currency hedging strategy.

Key personnel

This shows the directors and employees who have the most influence on the investment decisions of the fund:

| Name | Current position | Time in current position | Previous or other current position | Time in previous or other current position |
|-----------------------------------|---|--------------------------|--|--|
| Guy Roulston Elliffe | Director | 8 years and 1 month | Corporate Governance Manager - ACC (current position) | 8 years and 8 months |
| Stuart Kenneth Reginald Millar | Chief Investment Officer - Smartshares | 4 years and 7 months | Head of Portfolio Management - ANZ Investments | 6 years and 4 months |
| Anna Lennie Scott | Chief Executive Officer - Smartshares | 3 months | Chief Operating Officer and Director - Hobson Wealth | 5 years and 2 months |
| Alister John Williams | Director | 8 years and 1 month | Investment Manager - Trust Management | 5 years and 4 months |

Further information

You can also obtain this information, the Product Disclosure Statement for SuperLife Superannuation Master Trust, and some additional information, from the offer register at <u>disclose-register.companiesoffice.govt.nz</u>.

Notes

1 On 28 August 2023, the total fund charges for the fund were fixed at 0.38% per annum of the fund's net asset value.